# **IIII FURGE** Surge Components, Inc.

### APPROVAL DRAWING

Surge Components product name SES5VD923-2B TR (RoHS compliant)

#### CONTENTS

- 1. DESCRIPTION
- 2. FEATURE
- 3. APPLICATION
- 4. ELECTRICAL CHARACTERISTICS
- 5. ABSOLUTE MAXIMUM RATING
- 6. TYPICAL CHARACTERISTICS
- 7. PRODUCT DIMENSION AND PAD SIZE

Customer Acknowledgement

Surge Components, Inc.

Manufacturer Surge Components, Inc.

2009-05-06

95 East Jefryn Blvd. Deer Park, NY 11729 (631) 595-1818

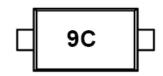
# **EURGE** Surge Components, Inc.

#### 1. DESCRIPTION

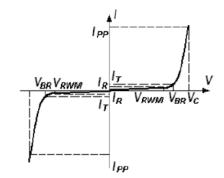
The SES5VD923-2B ESD protector is designed to replace multilayer varistors (MLVs) in portable applications such as cell phones, notebook computers, and PDA's. They feature large cross-sectional area junctions for conducting high transient currents, offer desirable electrical characteristics for board level protection, such as fast response time, lower operating voltage, lower clamping voltage and no device degradation when compared to MLVs. The SES5VD923-2B protects sensitive semiconductor components from damage or upset due to electrostatic discharge (ESD) and other voltage induced transient events. The SES5VD923-2B is available in a SOD-923 package with working voltages of 5 volt. It gives designer the flexibility to protect one unidirectional line in applications where arrays are not practical. Additionally, it may be " sprinkled" around the board in applications where board space is at a premium. It may be used to meet the ESD immunity requirements of IEC 61000-4-2, Level 4 (±15kV air, ±8kV contact discharge)



- 100 Watts peak pulse power (tp=8/20us)
- Transient protection for data lines to IEC 61000-4-2(ESD)±25kV(air),±10kV(contact) IEC 61000-4-4(EFT) 40A(5/50ns)
  IEC 61000-4-5(Lightning) 24A(8/20us)
- Small package for use in portable electronics
- Suitable replacement for MLV's in ESD protection applications
- Protect one I/O or power line
- Low clamping voltage
- Stand off voltage : 5V
- Low leakage current
- Solid-state silicon-avalanche technology
- Small body Outline Dimensions: 1.0mm\*0.6mm\*0.5mm
- Equivalent to 0402 package







95 East Jefryn Blvd. Deer Park, NY 11729 (631) 595-1818

### **IIII EURGE** Surge Components, Inc.

#### 3. APPLICATION

- Cell Phone Handsets and Accessories
- Personal Digital Assistants (PDA's)
- Notebooks, Desktops, and Servers
- Portable Instrumentation
- Cordless Phones
- Digital Cameras
- Peripherals
- MP3 Players

#### 4. ELECTRICAL CHARACTERISTICS PER LINE@25℃ (UNLESS OTHERWISE SPECIFIED)

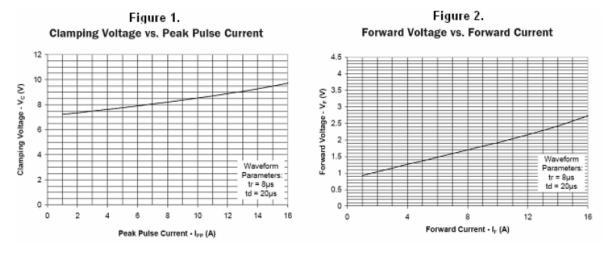
Parameter	Symbol	Conditions	Min.	Тур.	Max.	Units
Working Voltage	V <sub>RWM</sub>				5	V
Breakdown Voltage	V <sub>BR</sub>	I <sub>t</sub> =1mA	5.6	6.7	7.8	V
Reverse Leakage Current	I <sub>R</sub>	V <sub>RWM</sub> =5V T=25℃			1	uA
Clamping Voltage	Vc	I <sub>PP</sub> =5A T <sub>P</sub> =8/20uS			9.8	V
Junction Capacitance	CJ	V <sub>R</sub> =0V f=1MHz		8	15	pF

#### 5. ABSOLUTE MAXIMUM RATING @25°C

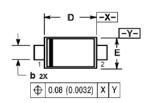
Rating	Symbol	Value	Units
Peak Pulse Power(t <sub>p</sub> =8/20µs)	P <sub>PP</sub>	100	W
Maximum peak pulse current( $t_p=8/20\mu s$ )	Ірр	16	А
Lead Soldering temperature	Τι	260(10 sec)	°C
Operating Temperature	Tj	-55 to +125	°C
Storage Temperature	T <sub>STG</sub>	-55 to +150	°C

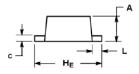
### **IIII EURGE** Surge Components, Inc.

#### 6. TYPICAL CHARACTERISTICS



#### 7. PRODUCT DIMENSION AND PAD SIZE.





NOTES:

- 1. CONTROLLING DIMENSION: MILLIMETERS.
- 2. MAXIMUM LEAD THICKNESS INCLUDES LEAD FINISH THICKNESS.MINIMUM LEAD THICKNESS IS THE MINIMUM THICKNESS OF BASE MATERIAL

DIM	MILLIMETERS			INCHES		
	MIN	NOM	MAX	MIN	NOM	MAX
Α	0.36	0.40	0.43	0.014	0.016	0.017
b	0.15	0.20	0.25	0.006	0.008	0.010
С	0.07	0.12	0.17	0.003	0.005	0.007
D	0.75	0.80	0.85	0.030	0.031	0.033
E	0.55	0.60	0.65	0.022	0.024	0.026
HE	0.95	1.00	1.05	0.037	0.039	0.041
L	0.05	0.10	0.15	0.002	0.004	0.006

#### SOLDERING FOOTPRINT\*

