LOW CAPACITANCE MINIATURE TVS ARRAY



DESCRIPTION

The P5V0S1ULC is a transient voltage suppressor array (TVS) designed to protect applications such as wireless telecommunication devices and portable electronics. The P5V0S1ULC is available in a bidirectional configuration with a working voltage of 5.0V and a minimum breakdown voltage of 6.0V. This device is rated for 110 Watt peak pulse power using the $8/20\mu$ s waveform, which is sufficient protection for tertiary type lightning threats at key interface locations.

The P5V0S1ULC is also suited to protect data lines against ESD and EFT. This device meets the IEC 61000-4-2 and IEC 61000-4 requirements. At higher operating frequencies or faster edge rates, insertion loss and signal integrity are a major concern. This device in conjunction with passive components integrated into a TVS/filter network can be used for EMI/RFI protection.

APPLICATIONS

SMART PhonesPortable Electronics

• USB Interfaces

• Ethernet 10/100/1000 Base T

FEATURES

- Compatible with IEC 61000-4-2 (ESD): Air 15kV, Contact 8kV
- Compatible with IEC 61000-4-4 (EFT): 40A, 5/50ns
- 110 Watts Peak Pulse Power per Line (tp = $8/20\mu s$)
- ESD Protection > 25 kilovolts
- Cable Discharge Event (CDE) Protection
- Bidirectional Configuration
- Provides 1 Line of Protection
- Low Capacitance
- RoHS Compliant
- REACH Compliant

MECHANICAL CHARACTERISTICS

- Molded JEDEC DFN-2-0402 Package
- Approximate Weight: 0.8 milligrams
- Lead-Free Pure-Tin Plating (Annealed)
- Solder Reflow Temperature:
- Pure-Tin Sn, 100: 260-270°C • 8mm Tape and Reel Per EIA Standard 481
- Flammability Rating UL 94V-0

PIN CONFIGURATION



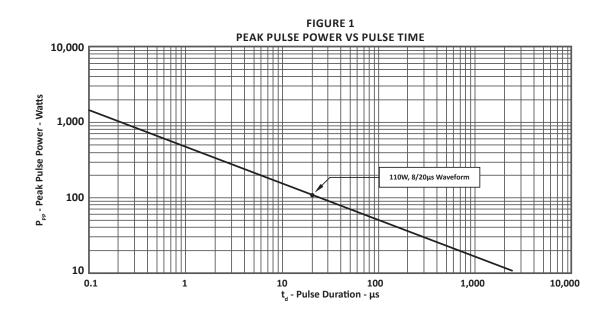
TYPICAL DEVICE CHARACTERISTICS

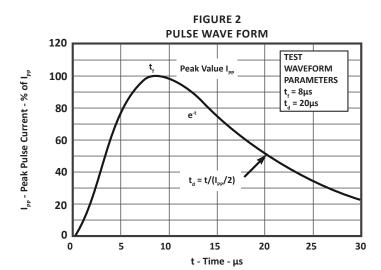
05308

MAXIMUM RATINGS @ 25°C Unless Otherwise Specified						
PARAMETER	SYMBOL	VALUE	UNITS			
Operating Temperature	T _A	-55 to 150	°C			
Storage Temperature	Т _{stg}	-55 to 150	°C			
Peak Pulse Power (tp = 8/20µs) - See Figure 1	P _{pp}	110	Watts			
Soldering Temperature for 10 seconds	TL	265	°C			

ELECTRICAL CHARACTERISTICS PER LINE @ 25°C Unless Otherwise Specified							
PART NUMBER	DEVICE MARKING	RATED STAND-OFF VOLTAGE	MINIMUM BREAKDOWN VOLTAGE	MAXIMUM CLAMPING VOLTAGE (Fig. 2)	MAXIMUM LEAKAGE CURRENT	TYPICAL CAPACITANCE	
		V _{WM} VOLTS	@ 1mA V _(BR) VOLTS	@I _p = 1A V _c VOLTS	@ 3.5V Ι _υ μΑ	@0V, 1MHz C pF	
P5V0S1ULC	0	5.0	6.0	9.8	1.0	30	

PROFEK DEVICES Only One Name Means ProTek'Tion[™] TYPICAL DEVICE CHARACTERISTICS





DFN-2-0402 PACKAGE INFORMATION

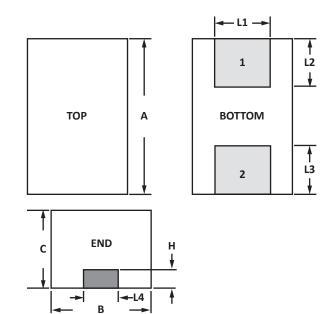
OUTLINE DIMENSIONS						
DIM	MILLIN	IETERS	INCHES			
	MIN	MAX	MIN	MAX		
А	0.99	1.04	0.039	0.041		
В	0.58	0.64	0.023	0.025		
С	0.43	0.48	0.017	0.019		
н	0.13	0.18	0.005	0.007		
L1	0.28	0.33	0.011	0.013		
L2	0.23	0.28	0.009	0.011		
L3	0.23	0.28	0.009	0.011		
L4	0.18	0.23	0.007	0.009		
NOTES						

NOTES

05308

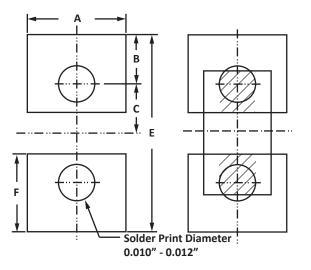
1. Dimensioning and tolerances per ANSI Y14.M, 1985.

2. Controlling dimension: inches.

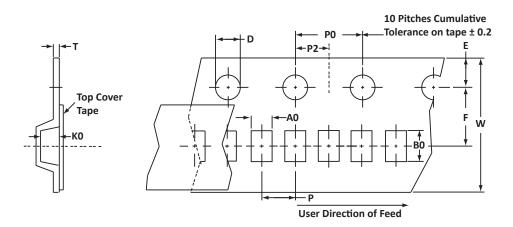


PAD LAYOUT DIMENSIONS							
DIM	MILLIN	IETERS	INCHES				
DIM	MIN	MIN	MAX				
А	0.737	0.787	0.029	0.031			
В	0.331	0.381	0.013	0.015			
C 0.356 0.406 0.014 0.016							
E	1.423	1.523	0.056	0.060			
F	0.534	0.584	0.021	0.023			
	NOTES 1. Controlling dimension: inches.						

2. Decimal tolerances for mounting pad: ±0.003" (±0.08 mm).



TAPE AND REEL



NOTES 1. Dimensions are in millimeters. 2. Surface mount product is taped and reel 3. Empty pocket underneath sprocket holes	B0	КО	D							
NOTES 1. Dimensions are in millimeters. 2. Surface mount product is taped and reel 3. Empty pocket underneath sprocket holes	$.05 1.15 \pm 0.05$	1		E .	F	W	P0	P2	Р	tmax
 Dimensions are in millimeters. Surface mount product is taped and reel. Empty pocket underneath sprocket holes 	178mm (7") 8mm 0.70 ± 0.05 1.15 ± 0.05 0.60 ± 0.003 1.55 ± 0.10 1.75 ± 0.10 3.50 ± 0.05 8.00 ± 0.30 4.00 ± 0.10 2.00 ± 0.05 2.00 ± 0.05 0.25									

ORDERING INFORMATION						
BASE PART NUMBER	PART NUMBER LEADFREE SUFFIX TAPE SUFFIX QTY/REEL REEL SIZE TUBE QTY					
P5V0S1ULC	n/a	-T75	5,000	7″	n/a	

COMPANY INFORMATION

COMPANY PROFILE

ProTek Devices, based in Tempe, Arizona USA, is a manufacturer of Transient Voltage Suppression (TVS) products designed specifically for the protection of electronic systems from the effects of lightning, Electrostatic Discharge (ESD), Nuclear Electromagnetic Pulse (NEMP), inductive switching and EMI/RFI. With over 25 years of engineering and manufacturing experience, ProTek designs TVS devices that provide application specific protection solutions for all electronic equipment/systems.

ProTek Devices Analog Products Division, also manufactures analog interface, control, RF and power management products.

CONTACT US

Corporate Headquarters

2929 South Fair Lane Tempe, Arizona 85282 USA

By Telephone

General: 602-431-8101 Sales: 602-414-5109 Customer Service: 602-414-5114

By Fax

General: 602-431-2288

By E-mail:

Sales: <u>sales@protekdevices.com</u> Customer Service: <u>service@protekdevices.com</u> Technical Support: <u>support@protekdevices.com</u>

Web

www.protekdevices.com www.protekanalog.com

COPYRIGHT © ProTek Devices 2009 - This literature is subject to all applicable copyright laws and is not for resale in any manner.

SPECIFICATIONS: ProTek reserves the right to change the electrical and or mechanical characteristics described herein without notice.

DESIGN CHANGES: ProTek reserves the right to discontinue product lines without notice and that the final judgement concerning selection and specifications is the buyer's and that in furnishing engineering and technical assistance. ProTek assumes no responsibility with respect to the selection or specifications of such products. ProTek makes no warranty, representation or guarantee regarding the suitability of its products for any particular purpose, nor does ProTek assume any liability arising out of the application or use of any product or circuit and specifically disclaims any and all liability without limitation special, consequential or incidental damages.

LIFE SUPPORT POLICY: ProTek Devices products are not authorized for use in life support systems without written consent from the factory.