

High Performance Amplifier, 8 dB Gain, 30 - 250 MHz

Rev. V4

Features

- 2.3 dB Typical Midband Noise Figure
- +23 dBm Typical Midband Output Power
- +40 dBm Typical Midband Third Order Intercept

Description

M/A-COM's AM-119 is a coupler feedback amplifier with high intercept and compression points. The use of coupler feedback minimizes noise figure and current in a high intercept amplifier. This amplifier is packaged in a TO-8 package. Due to the internal power dissipation the thermal rise minimized. The ground plane on the PC board should be configured to remove heat from under the package. AM-119 is ideally suited for use where a high intercept, high reliability amplifier is required.

Ordering Information

Part Number	Package			
AM-119 PIN ⁴	TO-8-1			
AMC-119 SMA	Connectorized			

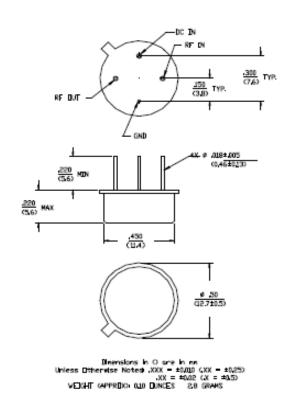
4. Mounting kit part number AU00071 required for PCB applications.

Absolute Maximum Ratings ¹

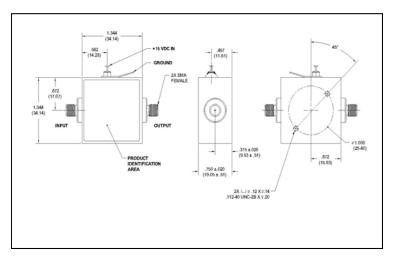
Parameter	Absolute Maximum		
Max. Input Power	+13 dBm		
Vbias	+15.75 V		
Operating Temperature	-55°C to +85°C		
Storage Temperature	-65°C to +125°C		

1. Operation of this device above any one of these parameters may cause permanent damage.

TO-8-1



Outline Drawing: SMA Connectorized



* Dimensions are inches (millimeters) ±0.015 (0.38) unless otherwise specified.

Commitment to produce in volume is not guaranteed.

India Tel: +91.80.4155721
China Tel: +86.21.2407.1588
Visit www.macomtech.com for additional data sheets and product information.

AM-119 / AMC-119



High Performance Amplifier, 8 dB Gain, 30 - 250 MHz

Rev. V4

Electrical Specifications: ^{2, 3} T_A = -55°C to +85°C Case Temperature

Parameter	Test Conditions	Frequency	Units	Min.	Тур.	Max.
Gain	@+25°C	250 MHz	dB	7.5	8.0	8.5
Frequency Response	_	30 - 250 MHz	dB	_	_	±0.75
Gain Variation with Temperature	_	30 - 250 MHz	dB	_	_	±1.0
1 dB Compression	Output Power	30 - 250 MHz	dBm	+20	_	_
Noise Figure	_	30 - 250 MHz	dB	_	_	3.5
Reverse Transmission	_	30 - 250 MHz	dB	_	-11.0	-9.5
VSWR	_	30 - 250 MHz	Ratio	_	_	2.3:1
Output IP ₂	Two-Tone inputs up to +10 dBm	30 - 250 MHz	dBm	+39	_	_
Output IP ₃	Two-Tone inputs up to +10 dBm	30 - 250 MHz	dBm	+34	_	_
Vbias	_	_	VDC	+14.5	+15.0	+15.5
Ibias	Vbias = +15.0 VDC	_	mA	_	50	60
Power Dissipation	@ +15 V Bias	_	mW	_	750	_

^{2.} All specifications apply when operated at +15 VDC, with 50 ohms source and load impedance.

^{3.} Heat Sinking: Operation at case temperature above 95°C is not recommended. Heat sinking adequate to dissipate 1W must be provided in use.

India Tel: +91.80.4155721
China Tel: +86.21.2407.1588
Visit www.macomtech.com for additional data sheets and product information.

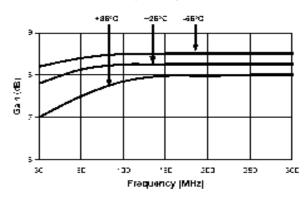


High Performance Amplifier, 8 dB Gain, 30 - 250 MHz

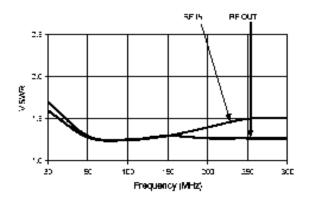
Rev. V4

Typical Performance Curves

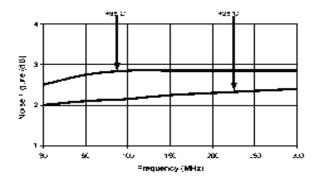
Gain vs. Frequency



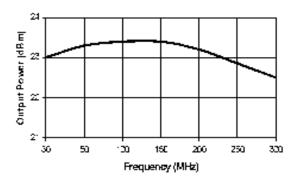
VSWR vs. Frequency



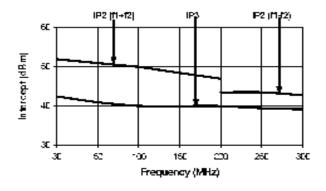
Noise Figure



1 dB Compression



Intermodulation Intercept



Solutions has under development. Performance is based on engineering tests. Specifications are typical. Mechanical outline has been fixed. Engineering samples and/or test data may be available.

Commitment to produce in volume is not guaranteed.

• India Tel: +91.80.4155721

• China Tel: +86.21.2407.1588 Visit www.macomtech.com for additional data sheets and product information.