

# SAW Components

Data Sheet K 2971 M





# SAW Components K 2971 M IF Filter for Intercarrier Applications 38,90 MHz

#### **Data Sheet**

#### Standard

- B/G
- D/K

#### **Features**

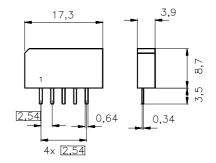
- TV IF filter with Nyquist slope and sound shelf
- Broad sound shelf for sound carriers at 32,40 MHz and 33,40 MHz
- Group delay predistortion

#### **Terminals**

■ Tinned CuFe alloy

# Plastic package SIP5K

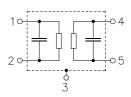




Dimensions in mm, approx. weight 1,0 g

#### Pin configuration

- 1 Input
- 2 Input ground
- 3 Chip carrier ground
- 4 Output
- 5 Output



Туре	Ordering code	Marking and package according to	Packing according to		
K 2971 M	B39389-K2971-M100	C61157-A1-A15	F61074-V8067-Z000		

# **Maximum ratings**

Operable temperature range	$T_{A}$	-25/+65	°C	
Storage temperature range	$T_{ m stg}$	-40/+85	°C	
DC voltage	$V_{DC}$	12	V	between any terminals
AC voltage	$V_{\sf pp}$	10	V	between any terminals



SAW Components K 2971 M

## **IF Filter for Intercarrier Applications**

38,90 MHz

**Data Sheet** 

Characteristics

Reference temperature:  $T_{\rm A} = 25\,^{\circ}{\rm C}$ Terminating source impedance:  $Z_{\rm S} = 50\,\Omega$ Terminating load impedance:  $Z_{\rm L} = 2\,{\rm k}\Omega\,||\,3\,{\rm pF}$ 

					min.	typ.	max.	
Insertion attenuation				α				
Reference level for the		37,40	MHz		14,8	16,3	17,8	dB
following data								
Relative attenuation				$\alpha_{\text{rel}}$				
Picture carrier		38,90	MHz		4,8	5,8	6,8	dB
Color carrier		34,47	MHz		-0,3	0,7	1,7	dB
Sound carrier		32,40	MHz		17,1	18,6	20,1	dB
		33,40	MHz		17,7	19,2	_	dB
Adjacent picture carrier		30,90	MHz		46,0	56,0	_	dB
Adjacent sound carrier		40,40			43,0	52,0	_	dB
		41,40	MHz		42,0	51,0	_	dB
Lower sidelobe	25,00	30,90	MHz		44,0	51,0	_	dB
Upper sidelobe	40,40	45,00	MHz		40,0	46,0	_	dB
Reflected wave signal	suppressi	on						
$1,2~\mu s$ $6,0~\mu s$ after ma	in pulse				42,0	53,0	_	dB
(test pulse 250 ns,								
carrier frequency 37,40	MHz)							
Feedthrough signal su	ppression							
1,2 μs 1,1 μs before main pulse					50,0	56,0	_	dB
(test pulse 250 ns,								
carrier frequency 37,40	MHz)							
Group delay predistort	ion			Δτ				
(reference frequency 38	,90 MHz)							
		36,50	MHz		_	<del>-</del> 70	_	ns
		34,47	MHz		<del></del>	20	_	ns
Impedance at 37,40 MH	łz							
Input: $Z_{IN} = R_{IN}    C_{IN}$				_	2,0    12,1	_	kΩ    pF	
Output	$Z_{OUT} = R_0$	OUT    C	TUC		_	3,0    2,8	_	kΩ    pF
Temperature coefficient of frequency			$TC_{f}$	_	-72	_	ppm/K	



**SAW Components** 

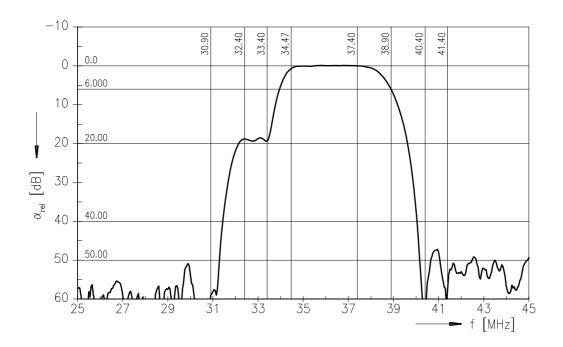
K 2971 M

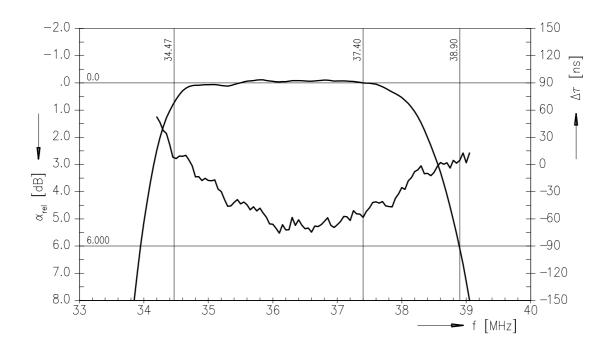
**IF Filter for Intercarrier Applications** 

38,90 MHz

**Data Sheet** 

#### Frequency response







**SAW Components** 

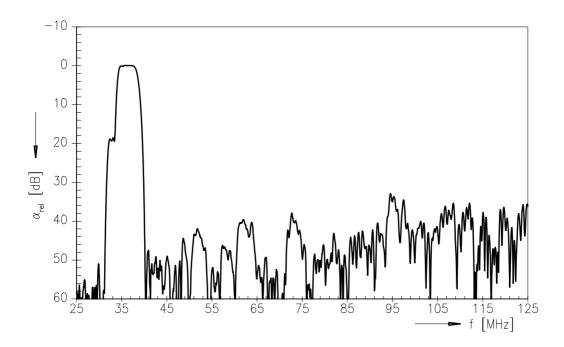
K 2971 M

**IF Filter for Intercarrier Applications** 

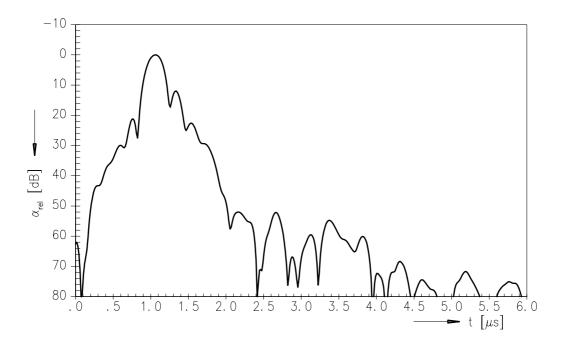
38,90 MHz

**Data Sheet** 

#### Frequency response



## Time domain response





SAW Components K 2971 M

**IF Filter for Intercarrier Applications** 

38,90 MHz

**Data Sheet** 

#### Published by EPCOS AG Surface Acoustic Wave Components Division, SAW CE MM PD P.O. Box 80 17 09, D-81617 München

© EPCOS AG 2001. All Rights Reserved.

As far as patents or other rights of third parties are concerned, liability is only assumed for components per se, not for applications, processes and circuits implemented within components or assemblies.

The information describes the type of component and shall not be considered as assured characteristics.

Terms of delivery and rights to change design reserved.

For questions on technology, prices and delivery please contact the sales offices of EPCOS AG or the international representatives.

Due to technical requirements components may contain dangerous substances. For information on the type in question please also contact one of our sales offices.